

**RESEARCH ARTICLE** 

## Relative toxicity of Bifenthrin and Carbosulfan Fresh water fish *Gara mullya* (sykes)

S. B. Bansode<sup>1</sup>\* and R. D. Patil<sup>2</sup>

<sup>1,2</sup> Department of Zoology, A.C.S College, Navapur, Dist – Nandurbar, Maharashtra State, India

Email: \*<u>sbbansode\_nvp@rediffmail.com</u>

#### ABSTRACT

Toxicity tests have been found to be useful to provide answers to the human curiosities i.e relative toxicity of different toxicants to test species or relative sensitivity of species to different toxicants. In present investigation, the toxicity tests of bifenthrin and carbosulfan in freshwater fish *Gara mullya* (sykes) are carried out. The LC<sub>50</sub> values for 24, 48, 72 and 96 hours exposure to Bifenthrin are 1.5538 ppm, 1.4811 ppm, 1.3240 ppm and 1.2537 ppm and for Carbosulfan are 13.6144 ppm, 11.0255 ppm.8.9227 ppm and 6.9807 ppm respectively. Bifenthrin is more toxic carbosulfan.

Key words: Acute toxicity tests, Gara mullya(sykes), Bifenthrin, Carbosulfan

#### **INTRODUCTION**

he pesticides and related chemicals that originates from human activity or agricultural farming are discharged directly or indirectly into the receiving waters. The wide spread use of pesticides not only brought adverse effects on agro ecosystems but also cause alteration in physiological processes of non target organisms. The movement of pesticides into surface and groundwater is well documented. Bifenthrin [2-Methyl-3-phenylpheny l)methyl (1S,3S)-3-[(Z)-2chloro-3,3,3-trifluoroprop-1-enyl]-2,2dimethyl cyclo propane-1-carboxylate ] is a third-generation synthetic pyrethroid insecticide characterized by strong environmental persistence and high insecticidal activity

#### How to Site This Article:

S.B.Bansode and R.D.Patil. (2016). Relative toxicity of bifenthrin and carbosulfan Fresh water fish gara mullya (sykes). *Biolife*. 4(2), pp 482-484.

DOI:10.5281/zenodo.7329858 Received: 4 July 2016; Accepted; 22 August 2016; Available online : 3 September 2016

(Mokry and Hoagland, 1989). Though they have contributed considerably to human welfare, their adverse effects on non-target organisms are significant (John, 2007; Hazarika and Das, 1998). Hill, 1985; Sibley and Kaushik, 1991 reported contamination of surface waters by pesticides used in agriculture is a problem of worldwide importance.

Carbosulfan, a benzofuranyl methyl carbamate pesticide, has been widely used in agriculture and is reported to be very effective against pyrethroid resistant mosquitoes. In many countries, large scale mortality of fishes has been recorded due to pesticides in water bodies as pollutants. They produce many physiological changes in fresh water organisms by influencing the activities of several enzymes. Fishes have great nutritional significance and their intoxication by pesticides reduces their nutritive value. Pesticides reaching water bodies manifest their toxic effect not only in the aquatic organism but also ultimately affect human beings through aquatic food source (Sahai, 1992). The toxicity study is essential to find out toxicant limit and safe concentration, so that there will be minimum harm to aquatic fauna in near future. Toxicity tests have been found to be useful to provide answers to the human curiosities i.e. relative toxicity of different toxicants to test species or relative sensitivity of species to different toxicants. In present investigation, the toxicity tests of bifenthrin and carbosulfan in freshwater fish Gara mullya (sykes) are carried out.

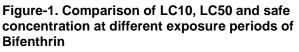
#### **MATERIAL AND METHOD**

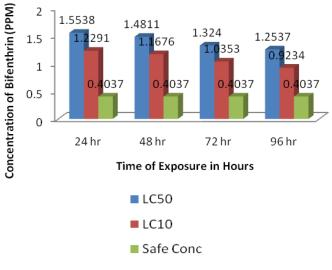
Gara mullya used in the present investigation ranging in length 9-10 cm and weight 5-7 grams were

collected from Bhavare dam of Navapur Taluka, District Nandurbar. They were acclimatized to the laboratory condition for ten days. During acclimatization period the fishes were fed with commercially available standard palletized feed. Aeration was provided. Physicochemical parameters of water used for experimentation were studied by method given in APHA and AWWA (1985). The healthy looking fishes of approximately equal weight 5-7 gm and length 9-10 cm were selected for experimentation. Ten fishes of each group were exposed to different concentrations of Bifenthrin and carbosulfan in water troughs containing ten litres of water. The fishes which fails to respond even to strong tactile stimuli, were considered dead and removed immediately. The resulting mortality was recorded in the range of 10% to 100% for each concentrations for the duration of 24, 48, 72 and 96 hours. The experiment was repeated thrice and the arithmetic mean of the three experiments at each concentration was taken to express the result of mortality with respect to the period of exposure. The data collected was then analysed statistically by means of the Probit analysis method (Finney, 1971). LC<sub>50</sub> and  $LC_{10}$  values were calculated for 24, 48, 72 and 96 hours. The variance, fiducial limits, chi square test, lethal dose were also calculated. The safe concentration for the pesticides Bifenthrin and Carbosulfan were calculated by method described by Hart et.al.(1945).

#### **RESULTS**

The results of  $LC_{10}$ ,  $LC_{50}$  and Safe concentration are summarized in Table 1 and Figure-1.





The  $LC_{10}$  and  $LC_{50}$  values were calculated for 24, 48, 72 and 96 hours by the method described by Finney (1971) and simplified by Busvine (1971).

The results of Variance, Chi Square, Fiducial limits,

Name of Pesticide	Time of Exposure	Regression Equation Y = $\overline{Y}$ + b (X – $\overline{X}$ )	LC <sub>10</sub> value ( PPM)	LC <sub>50</sub> value (PPM)	Safe Conc. (PPM)
	24 Hrs	Y = 12.5853 X + 2.5904	1.2291	1.5538	
	48 Hrs	Y = 12.4142 X + 2.8823	1.1676	1.4811	
Bifenthrin	72 Hrs	Y = 11.9946 X + 3.5369	1.0353	1.3240	0.4037
	96 Hrs	Y = 9.6434 X + 4.0529	0.9234	1.2537	0.4037
	24 Hrs	Y = 6.2781 X - 2.1195	8.5074	13.6144	
	48 Hrs	Y = 4.5632 X + 0.243	5.7936	11.0255	
Carbosulfan	72 Hrs	Y = 4.1019 X + 1.1009	4.3461	8.9227	2.1693
	96 Hrs	Y = 2.8091 X + 2.6293	2.4417	6.9807	

Table-1. Comparision of  $LC_{10}$ ,  $LC_{50}$  and Safe concentration values of Bifenthrin and Carbosulfan to fresh water fish *Gara mullya* (Sykes)

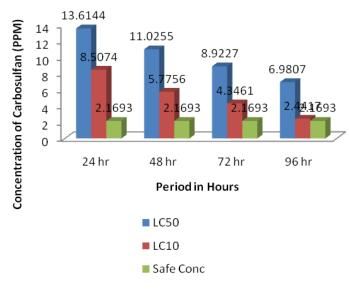
Table-2. Comparison of Variance, Chi Square, Fiducial limits, Lethal Dose and Safe Concentration values of Pesticides Bifenthrin and Carbosulfan to Fresh water fish *Gara mullya* (Sykes)

Name of	Time of		¥2	Fiducial limits		Lethal	Safe Conc
Pesticide	Exposu re	Variance	χ2 value	m₁ PPM	m₂ PPM	Dose in PPM	'c' in PPM
	24 Hrs	0.000190	0.5507	0.1646	0.2182	37.2912	
	48 Hrs	0.000213	0.1357	0.1422	0.199	71.0928	
Bifenthrin	72 Hrs	0.000337	0.4331	0.0861	0.1577	95.328	0.4037
	96 Hrs	0.000321	0.119	0.0632	0.1332	120.3552	
	24 Hrs	0.0050	0.3303	0.9951	1.2729	326.7456	
	48 Hrs	0.0059	0.3618	0.8909	1.1939	529.224	
Carbosulfan	72 Hrs	0.0006	0.1965	0.9027	0.9983	642.4344	2.1693
	96 Hrs	0.0089	0.6857	0.6591	1.0287	670.1472	

Lethal Dose and Safe Concentration of Pesticides Bifenthrin and Carbosulfan to fresh water fish *Gara mullya* (Sykes) are summarized in Table-2 and Figure-2

It is evident from the result that fresh water fish *Gara mullya* was found to be highly sensitive for Bifenthrin (Synthetic pyrethroid) than Carbosulfan (Carbamate). The behavioural changes were most prominent in Bifenthrin than Carbosulfan.

# Figure-2. Comparison of LC50, LC10 and safe concentration at different exposure periods of Carbosulfan



## DISCUSSION

The living world in water is currently under threat due to continuous addition of toxicants in aquatic bodies. Indiscriminate use of pesticides by human activities to control different pests causes high risk to non- target especially aquatic life forms. The organism's contamination of surface waters by pesticides used in agriculture is a problem of worldwide importance (Hill, 1985; Sibley and Kaushik, 1991). The evaluation of pollutant is the necessary step as there are adverse effects of pollutants on no target animals. Jothi and Narayan, 1999 reported long term effect of pesticidal poisoning and incidence of poisoning of fish and other aquatic life forms. Determination of LC<sub>50</sub> value provides fundamental data to design more complex disposal model. Worldwide investigators reported effect of pesticides on aquatic organism. (Cripe, 1994: Shanmugam et al., 2000). In the present investigation fresh water fish Gara mullya (Sykes) showed increased mortality with the increased concentration of Bifenthrin and Carbosulfan. It is again estimated that bifenthrin is more toxic than carbosulfan.

## **Conflict of Interests**

Authors declare that there is no conflict of interests regarding the publication of this paper.

#### References

- APHA and AWWA (1985) Standard methods for the examination of water and waste water APHA (17<sup>th</sup> ed) INC, NewYork.
- [2]. Busvine J.r. 1971. A critical review of the techniques for testing insecticides. Commonwealth Agricultural Bureaux, London, ISBN 0851980309
- [3]. Cripe, G.M. 1994. Comparative acute toxicitiess of several pesticides and metals to *Mysidopsis bahia* and post larval *Panaeus duorarum*. *Environ*. *Toxicol. Chem.* 13:1867-72.
- [4]. Finney, D.J. (1971) : Probit Analysis Cambridge Univ. Press, London, England
- [5]. Hazarika R., Das M. (1998): Toxicological impact of BHC on the ovary of the air-breathing catfish *Heteropneustes fossilis* (Bloch). Bulletin of Environmental Contamination and Toxicology, 60, 16–21.
- [6]. Hart, W. B., P. Doudoroff and J. Greenbank (1945) : The evolution of toxicity of industrial waste, chemicals and other substances to freshwater fish. Water control laboratory, Atlantic refining Co.Philadelphia, 317(14).
- [7]. Hill I.R. (1985): Effects on non target organisms in terrestrial and aquatic environments. In: Lehey J.P. (ed.): The Pyrethroid Insecticides. Taylor & Francis, London. 165–181 pp.
- [8]. John P.J. (2007): Alteration of certain blood parameters of freshwater teleost *Mystus vittatus* after chronic ex posure to Metasystox and Sevin. Fish Physiology and Biochemistry, 33, 15–20.
- [9]. Jothi B. and Narayanan G. (1999). Certain pesticide induced carbohydrate metabolic disorders in the serum of freshwater fish *Clarias batrachus* (Linn). Food and Chemical Toxicology, 37(4): 417-421.
- [10]. Mokry L.E., Hoagland K.D. (1989): Acute toxicities of five synthetic pyrethroid insecticides to *Daphnia magna* and *Ceriodaphnia dubia*.Environmental Toxicology and Chemistry, 9, 1045–1051.
- [11]. Sahai, S., 1992: Accumulation and induced histopathological effects of pesticides in the testis of *Puntius ticto* Teleostei. Journal of Ecobiology. December; 44: 303-308
- [12]. Shanmugam M.; Venkateswarlu M. and Naveed, A. (2000). Effect of pesticides on the freshwater crab, *Barytelphusa cunicularis* (Westwood). J. Ecotoxicol. Environ. Monit, 10: 273-279.
- [13]. Sibley P.K., Kaushik N.K. (1991): Toxicity of microencapsulated permethrin to selected nontarget aquatic invertebrates. Archives of Environmental Contamination and Toxicology, 20, 168–176.